Reception Home Learning Spring 2 Week 1

Here is the curriculum home learning for this week.

Please upload the piece of work with a symbol to Tapestry for the teacher to see as a priority.

Home learning is planned to:

- be as close to our school learning as possible
- be manageable at home
- build from the previous week's learning



NEW:

Please can you draw a face at the bottom of your work to show <u>how difficult</u> you found it so that your teacher knows if they need to change your work:

- \odot
- This was about right for me
- (<u>··</u>)
- A bit too hard
- (3)
- Much too hard

Independent Curriculum

During the week, you will need to complete these subjects:

	WALT: understand how to keep healthy
PSED	Think about all the ways you can keep healthy. How many things can you think of? Watch this video. Did you think of all of these things?
	Create a poster with all the things you need to do to keep healthy. You can draw
	pictures and add words as a challenge.
	Remember to include 4 things.
	This week we are designing and following a plan.
EAD	Draw a design for how you will decorate your gingerbread man. Click <u>here</u> for some examples.
<u>Explanation</u> video	Label all the things that you will need.
<u>video</u>	Add the decorations to your baked gingerbread man. Check that your design matches your plan.
	Enjoy eating your gingerbread man!
	Introduction to Tempo
Music	 Follow the instructional video from Ms Hughes: <u>Click Here</u>
MOSIC	 Draw a picture of a slow animal/object or a fast animal/object.
UTW	This week we are predicting and observing changes when we make gingerbread men.
<u>Explanation</u>	Predict how you think it will change as you mix the ingredients then as the gingerbread
<u>video</u>	man cooks. Why do you think that? Record your predictions on Tapestry.
	Make and cook a gingerbread man-click for an example recipe or an egg-free recipe.
	Discuss all of the changes you have observed. Were they different changes to your predictions?
_	Enjoy eating your gingerbread man!

Warm up: We're going on a Bear hunt! Listen to the story here then get ready to follow along with all the actions by watching the video here. You can even join in telling the story too!

Physical Activity: Circus fun!

- The tent is ready- Can you move like the circus entertainers?
- Watch the video here then try more ways to move & entertain the crowds? Try it again another day and see if you can balance better, gallop faster, squat deeper?


Dance: Peter Pan's shadow

- Where does your shadow can you see it? Let us warm up with a poem about shadows. Click here to watch a video.
- Peter Pan has lost his shadow -can you dance along with him to find it?
- Use the same music and ask you're grown up to call out the movements on the video for you to try out in a different order and make your own dance. Have

Story time with Ms. Latour

Explanation Video

PE





Monday 22nd February 2021 WALT: sequence a story **English** Key Texts: The Gingerbread Man Live explanation at **Listen** to The Gingerbread Man. 8.30am **Join** in with the repeated phrases and actions. See Parentmail for link **Sequence** the pictures from the story in the right order **Write** some key phrases to match each picture. **Explanation Video** Video link Creating patterns with shapes Maths Live Please click on the link above, then print out the worksheet to complete explanation at the independent activity at home. 10am See Parentmail for link

Phonics	WALT: learn story actions					
RAB, RT and RC Live explanation at See Parentmail for link	Watch this video showing our story actions- we will be using these throughout this half term. Practice the actions. Upload a photo of yourself doing your favourite action to Tapestry.					
RKB and RZ Live explanation at See Parentmail for link						
	Please check with your class teacher if you are unsure of your child's reading day.					
		RAB	2pm	See Parentmail for link		
5 11		RC	2pm	See Parentmail for link		
Reading		RT	2pm	See Parentmail for link		
		RKB	11.30am	See Parentmail for link		
		RZ	11.30am	See Parentmail for link		
Independent Curriculum	Choose one subject from the <u>curriculum plans</u> to complete today if you are not reading with your teacher: • Personal, Social and Emotional Development • Expressive Arts and Design • Music • PE • Understanding the World					

Tuesday							
23rd February 2021							
English	WALT: retell a story						
Live							
explanation at	Key texts: The Gingerbread Man						
8.30am	Listen and join in with <u>The Gingerbread Man</u> .						
See Parentmail	Look at the story mountain for the story <u>here</u> .						
for link	Retell the story using the story mountain to act out the beginning, middle						
	and end.						
<u>Explanation Video</u>							
Maths	Video link <u>Describing patterns</u>						
Live							
explanation at	Please click on the link above, then print out the worksheet to complete						
10am	the independent activity at home.						
See Parentmail for							
link							
Explanation Video							

Phonics	WALT: read our tricky words to learn					
RAB, RT and RC Live explanation at See Parentmail for link RKB and RZ Live explanation at See Parentmail for link	Write all of the tricky words to learn that we have learnt so far on individual pieces of paper. Hide the words around your house. Hunt for tricky words- can you read them as you find them? Look for these tricky words in any books that you have.					
Reading	Please check	with your class RAB RC RT RKB RZ	teacher if you comments 2pm 2pm 2pm 11.30am 11.30am	see Parentmail for link See Parentmail for link	•	
Independent Curriculum	Choose one subject from the <u>curriculum plans</u> to complete today if you are not reading with your teacher: • Personal, Social and Emotional Development • Expressive Arts and Design • Music • PE • Understanding the World					

W. J J.							
Wednesday							
24 th February 2021							
English Live explanation at 8.30am See Parentmail for link Explanation Video	WALT: know the beginning, middle and end of a story Key texts: The Gingerbread Man Listen and join in with The Gingerbread Man. Draw a story mountain to show the events of the story using this template. For an example story mountain click here. Write some key words or phrases for each part of the story.						
Maths Live explanation at 10.00am See Parentmail for link Explanation Video	Video link Finding 3D shapes Please click on the link above, then print out the worksheet to complete the independent activity at home.						
Phonics RAB, RT and RC Live explanation at See Parentmail for link RKB and RZ Live	Listen to an adult telling you the letter names that make a tricky word (e.g. t h e). See the words we have learnt so far for words to practice. Write it down. Check that you have spelled it correctly. Read the word that you have written.						

explanation at See Parentmail for link					
	Please check	with your class	teacher if you c	are unsure of your child's re	eadina day
	TIOGSO CITOCK	RAB	2pm	See Parentmail for link	danig ady.
		RC	2pm	See Parentmail for link	
Reading		RT	2pm	See Parentmail for link	
		RKB	11.30am	See Parentmail for link	
		RZ	11.30am	See Parentmail for link	
Independent Curriculum	Choose one subject from the <u>curriculum plans</u> to complete today if you are not reading with your teacher: Personal, Social and Emotional Development Expressive Arts and Design Music PE Understanding the World				

Thursday 25th February 2021 WALT: write the beginning of a story **English** Live Key texts: The Gingerbread Man explanation at **Listen** and **join in** with <u>The Gingerbread Man</u>. 8.30am Write the beginning of this story-from 'Once upon a time..' until the old See Parentmail man and woman begin to chase the gingerbread man. See the picture for link **Explanation Video** prompts to support with writing. **Remember** to use lots of story language! Video link Describing 3D shapes Maths Live Please click on the link above, then follow the instructions to complete the explanation at independent activity at home. 10am See Parentmail for link **Explanation Video** WALT: read words with digraphs. **Phonics** RAB, RT and RC Add sound buttons to each of these words. Live **Sort** the words into groups by with digraph they have. explanation at **Read** each word and **draw** a picture to match. See Parentmail for link RKB and RZ Live explanation at See Parentmail for link Please check with your class teacher if you are unsure of your child's reading day. RABSee Parentmail for link 2pm See Parentmail for link RC2pm Reading RT See Parentmail for link 2pm See Parentmail for link RKB 11.30am See Parentmail for link RΖ 11.30am Choose one subject from the curriculum plans to complete today if you are not reading with your teacher: Personal, Social and Emotional Development Independent Expressive Arts and Design Curriculum Music

PΕ

Understanding the World

Friday 25th February 2021 WALT: describe a character **English** Live Key texts: The Gingerbread Man explanation at **Listen** and **join in** with **The Gingerbread Man**. 8.30am Today we will play a game to guess who is your favourite character from See Parentmail for The Gingerbread Man. link Write some clues to describe your favourite character. **Explanation Video Use** adjectives to your clues to help describe. Ask someone in your family to your favourite character from your clues. See the example clues for ideas of clues you could give. **Video link** Revising shape and pattern Maths Live Please click on the link above, then follow the instructions and complete the explanation at independent activity at home. 10am See Parentmail for link Explanation Video WALT: write words with digraphs **Phonics** RAB, RT and RC **Look** at these pictures. Live **Count** the sounds in each word and **add** the sound buttons you will need. explanation at Write all of the sounds in the word using the sound buttons to help you. See Parentmail for link Challenge: can you write these words in a sentence? RKB and RZ Live explanation at See Parentmail for link Please check with your class teacher if you are unsure of your child's reading day. RABSee Parentmail for link 2pm See Parentmail for link RC 2pm Reading RT See Parentmail for link 2pm RKB 11.30am See Parentmail for link See Parentmail for link RΖ 11.30am Choose one subject from the curriculum plans to complete today if you

Independent Curriculum

are not reading with your teacher:

- Personal, Social and Emotional Development
- Expressive Arts and Design
- Music
- PE
- Understanding the World

Resources

EAD: Example gingerbread man designs








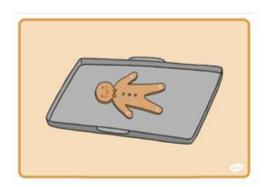



Monday – English: Sequence a story













Monday – Phonics: Reading Words to Learn

Back to plan

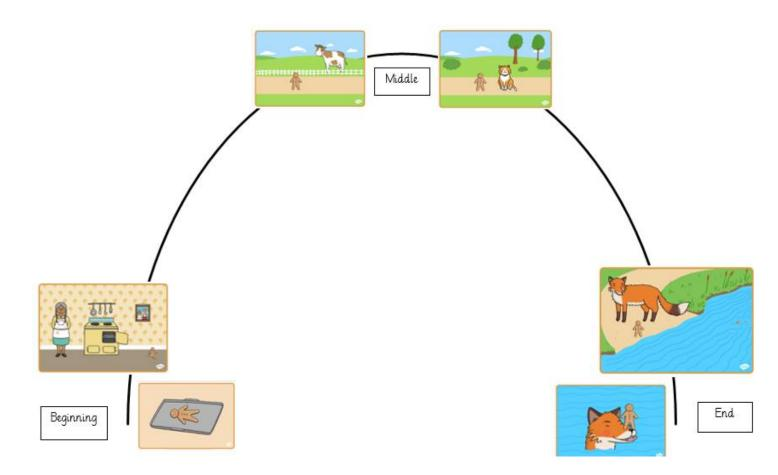
Belleville Primary School Spelling Programme of Study

Reception words to learn							
a	at	go	is	in	my	she	they
		he	has	it	no	so	you
and	by	her	have	like	of	to	was
	do	his	1			the	

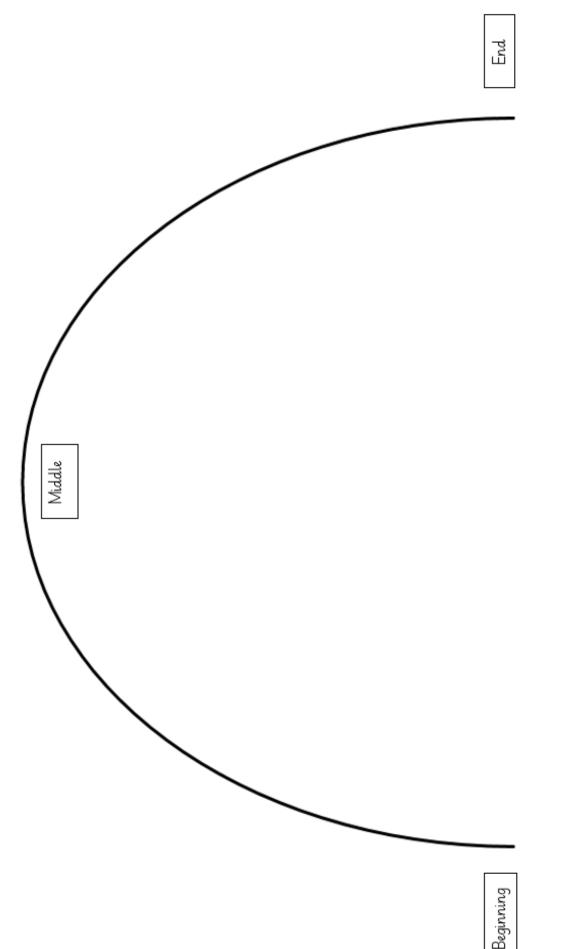
Tricky words (bold)

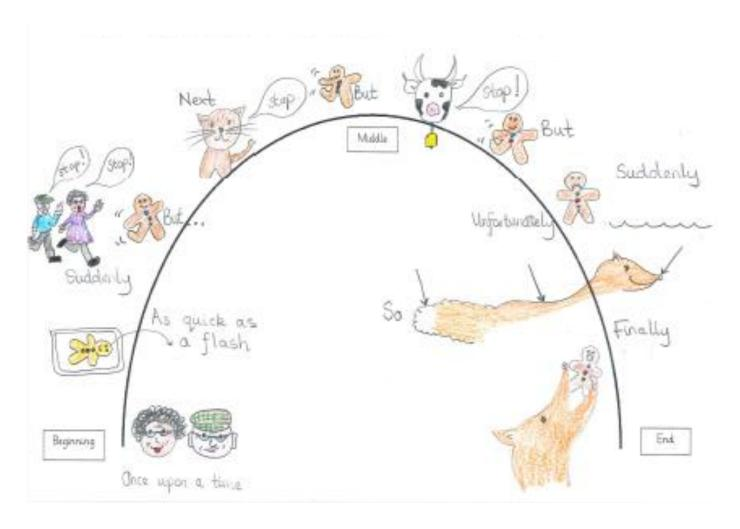
Tricky= Cannot be spelt correctly using the usual representation of sound eg 'is' will be pronounced but not spelt 'iz'

Tuesday – English: Sequence a story




Wednesday – English: Draw a Story Mountain

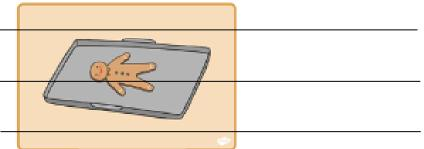


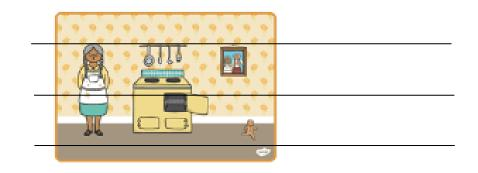


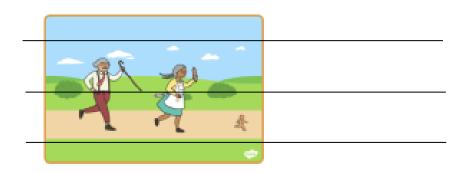
Thursday – English: Write the beginning of a story











broom ring mouth pie fish tail toad finger nail

Friday – English: Read words with digraphs

Back to plan

They have two eyes and a mouth.

They have 2 legs

They have no hat.

They have no hair.

They have buttons.

They taste yummy!

Answer: The Gingerbread Man!



Friday – Phonics: Write words with digraphs















